

Investor Presentation 2011 RCI Banque

March 2011 Update



This presentation is not, and is not intended to be, an offer to sell any security or the solicitation of an offer to purchase any security.

The following presentation has been prepared to provide information about RCI Banque; Information have been obtained from sources believed to be reliable. None warrant its completeness or accuracy.

This presentation may contain forward-looking statements, in particular statements regarding our plans, strategies, prospects and expectations regarding our business. You should be aware that these statements and any other forward-looking statements, in this presentation, only reflect our expectation and are not guarantees of performance near and in the future.

These statements involve risks, uncertainties and assumptions about events or conditions and is indented only to illustrate hypothetical results under those assumptions. Actual events or conditions are unlikely to be consistent with, and may differ materially from, those assumed. In addition not all relevant events or conditions may have been considered in developing such assumptions. Accordingly, actual results will vary and the variations may be material. Prospective investors should understand such assumption and evaluate whether they are appropriate for their purposes.

The information contained herein does not constitute an offer for sale in the United States. The securities described herein have not, and will not, be registered under the U.S. Securities Act of 1933 or with any securities regulatory authority of any state or other jurisdiction in the United States and may not be offered or sold, directly or indirectly, into the United States unless the securities are so registered or an exemption from the registration requirements is available.





- Business Model
- RCI Banque activity and results
- Financial policy





- French Bank under supervision of French "Autorité de Contrôle Prudentiel (ACP)" with all implications on governance (underwriting, lending limits, liquidity, internal control, reporting, ...)
- 2 main targets:
 - ROE > 12 %
 - Integration in the marketing of Renault/Nissan Alliance's brands
- 2 markets:
 - Customer (Retail and Corporate)
 - Dealer
- 85% of assets in western European countries
- "Stand alone" rating (two notches higher than Renault SA):
 - Moody's : C- / Baa2 (positive outlook) / P2
 - S&P : BBB / A2
- Independent risk management and very limited financial exposure to the Renault group.



A simple management of profitability

• Customer financing (1.8 to 2 years WAL)

- Pricing is based on "cost + margin" approach to achieve ROE/ROA target;
- Variation of liquidity cost is transferred to the customer ;
- Diversified sources of funds enable to mitigate bond market costs ;
- Promotional Campaign : the difference between the pricing target and the customer's rate is subsidized and paid up-front by the Car-makers ;

Dealer Financing

Pricing of dealer financing shifted from "Euribor 3 month + margin" to "internal base rate", including liquidity costs and updated each month.

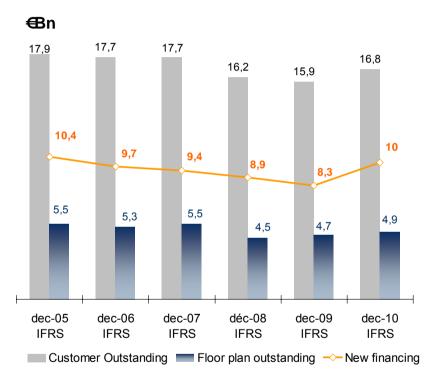




- Business Model
- RCI Banque activity and results
- Financial policy

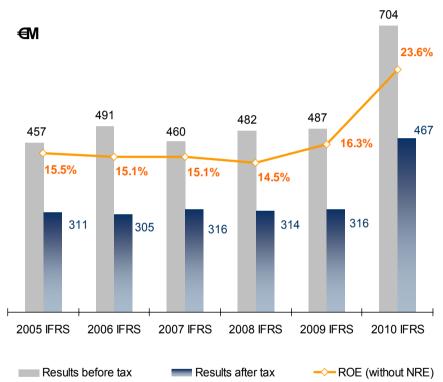


Increase in the outstanding Exceptional year results



¥62\$% 65¥R\$65% ¥65\$X% W65% ¥R\$6+\$% ¥65\$X% + %6<mark></mark>R=\$VR% \$6= W <u>% ¥665% 66¥R\$75% ¥66</u>

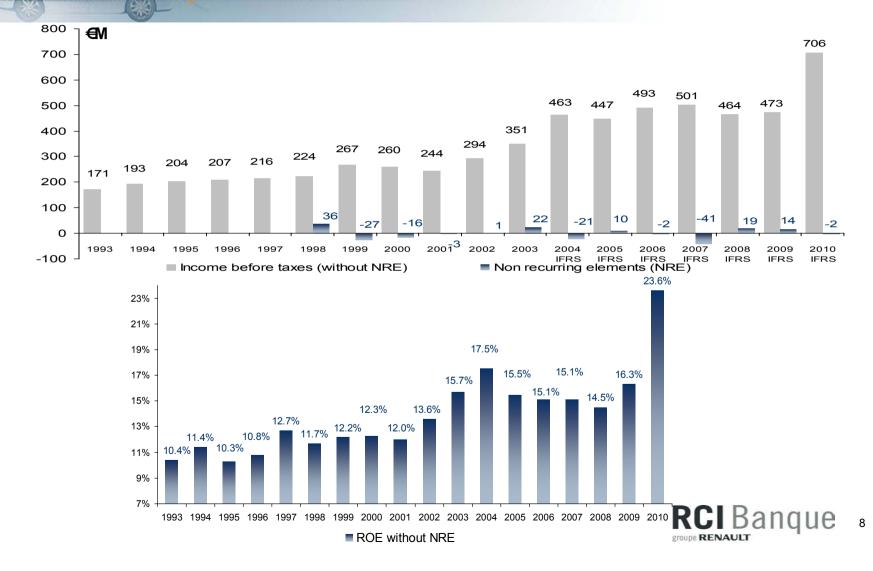
 In a recovering car market, RCI Banque outstanding have increased by 1billion euros over the last 12 months.



 Strong increase in profitability vs historical performances thanks to increase of margins and reduction in cost of risk.



RCI Banque had very little volatility in its results and its profitability over the last 15 years



Gross financial margin and pre-tax income (as % of average outstanding) keep on improving

In M€& % of average performing Ioan outstanding	2007 IFRS	2008 IFRS	2009 IFRS	2010 IFRS	
Gross financial margin	4.38%	4.35%	4.91%	5.16%	I
Services and other products	1.30%	1.39%	1.48%	1.52%	
Intermediation fee	-1.18%	-1.16%	-1.21%	-1.28%	
Net banking income	4.50%	4.58%	5.17%	5.40%	
Cost of risk	-0.68%	-0.87%	-0.99%	-0.40%	
Operating expenses	-1.78%	-1.57%	-1.71%	-1.64%	
Pre-tax income (with NRE*)	2.01%	2.13%	2.41%	3.35%	
Cost income ratio (Operating expenses / Net Banking Income)	39%	34%	33%	30%	

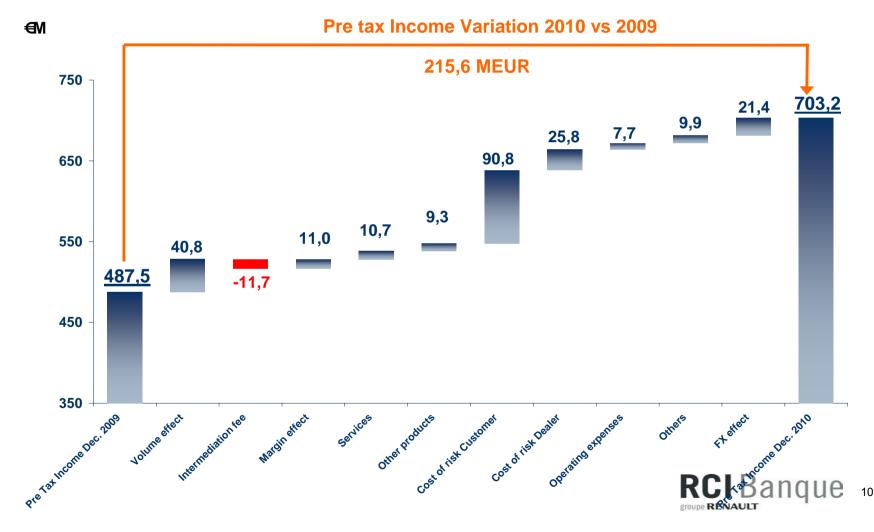
- Strong improvement of the gross financial margin;
- Rise in margins on services ;

Very strong reduction in cost of risk, especially in Spain;

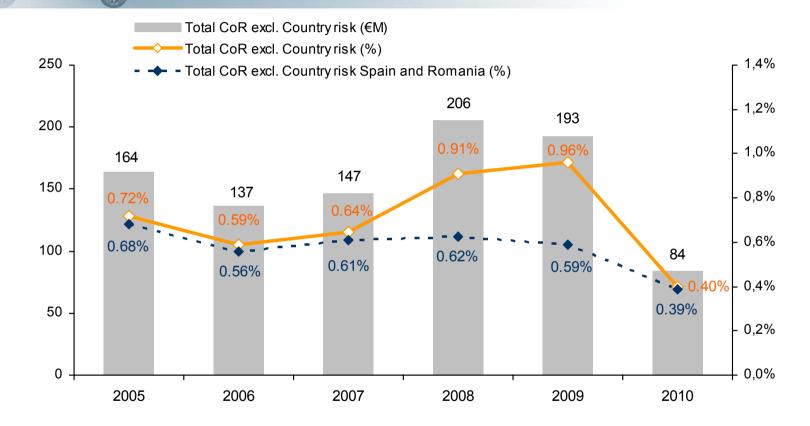
RCIBanque

*NRE: non recurring elements **In €m





Strong reduction in cost of risk

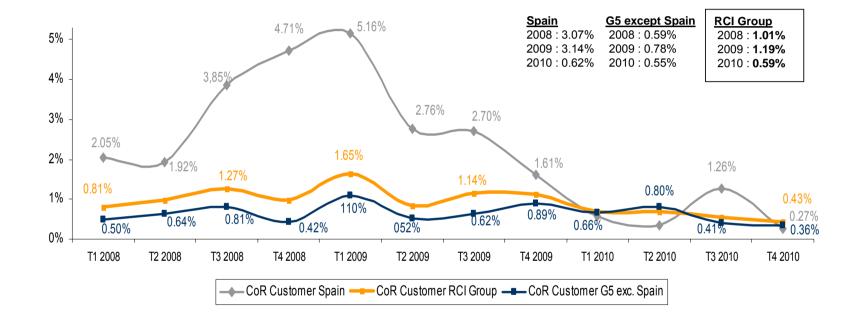


WEENVRSC+SNVEESXN+NE R=SVR

Net reduction in cost of risk due to the reinforced management in recoveries and origination policy, especially in Spain.



Customer cost of risk: quarterly average



\$¥££\$% ££YR\$£\$%,¥££\$X%,₩££%,¥R\$€+\$%,¥€£\$X% + %€<mark>=</mark>R=\$¥R%,\$C=₩%,¥££\$%,¢C¥R\$£\$

Actions taken in 2009 on acceptation and recovery lead to improvment in the retail portfolio cost of risk.



Low exposure on Residual Values (RV)

Marginal exposure policy of RCI Banque on residual values Risks carried by carmakers or dealers

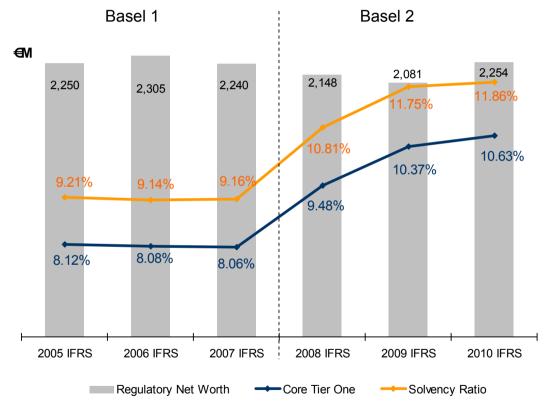
CORPORATE	31/12/08	31/12/09	31/12/10
Residual value risk (€M)	133	109	46
Provisions (€M)	20	11	4
% provision	14.7%	10.3%	9.38%

RETAIL	31/12/08	31/12/09	31/12/10
Residual value risk (€M)	189	188	273
Provisions (€M)	1.5	0.6	0.4
% provision	0.8%	0.3%	0.14%

- RV set at "market price" for corporate (Germany, Spain, France, UK);
- RV set below "market price" for individuals (UK);
- RCI Banque will not be exposed to RV on batteries.



Strong Core Tier One Equity



{\$\$``CEVRSES''.VEESX''.WEE''.VRSE+\$``VEESX'':+ ".E<mark>.</mark>R=SVR'!.SE=W''.VEES''.CEVRS!

- Dividend policy aims to maintain a Core Tier One at 10% (previously 8% in Basel 1 methodology);
- In December 2010 : 10.63% of Core Tier One (Basel 2) corresponds to 8.63 % (Basel 1);
- Without transitory floor requirements (maintained in 2010 at 80% of Basel 1 ratio), the Core Tier One solvency ratio would have been at 13.10%.





- Business Model
- RCI Banque activity and results
- Financial policy



A prudent financial policy

Aiming at protecting commercial margin

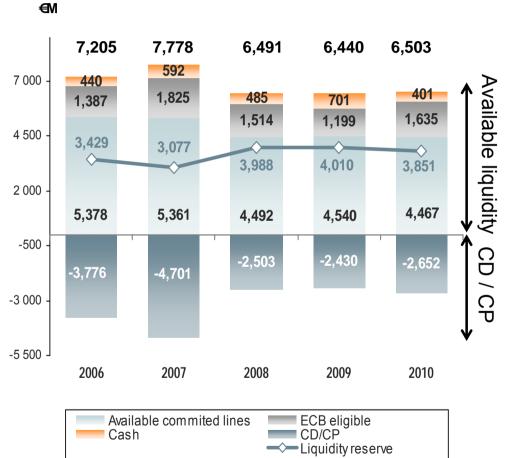
- No exposure (direct or indirect) to "toxic" assets ;
- Interest Rate risk maintained at low level ;
- No FX risk exposure ;
- Centralized funding only in "single A" minimum rated countries (Transfer & Convertibility Risk).

While maintaining a permanent liquidity reserve deriving from

- Assets being funded with longer dated liabilities ;
- Bilateral committed credit lines no binding conditions ;
- ECB eligible collateral ;
- Positive cash balance invested in short term bank deposits only ;
- "Master Trust" ABS programs : Outstanding increases or investor bond redemptions are funded through new issues bought by RCI Banque and refinanced at the ECB.



Liquidity reserve maintained at a high level



Available liquidity breakdown:

Available bilateral committed lines:

- Provided by approximately 26 international banks from 12 countries.

- No binding conditions: no negative pledge, no ownership, no pari passu, no cross default, no material adverse change, no rating triggers.

 ♦ Bonds retained (securitization) eligible at ECB

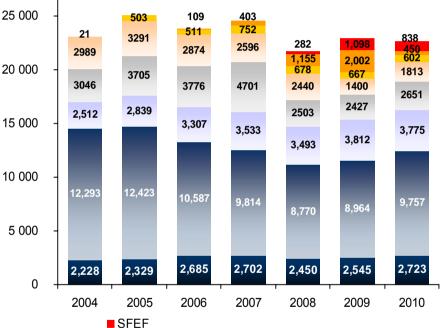
♦ Cash.

Liquidity Reserve = Available Liquidity - CD/CP Outstanding



A balanced liabilities profile split between different sources and maturities

RCI Banque liabilities breakdown

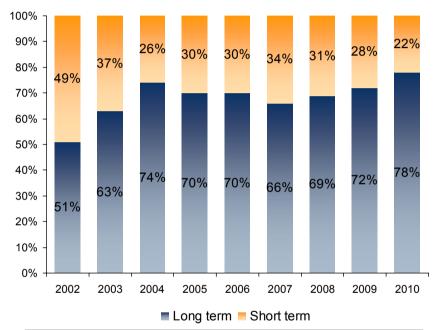


- ECB
- Renault Group
- Bank short term borrowings
- Commercial paper

€M

30 000

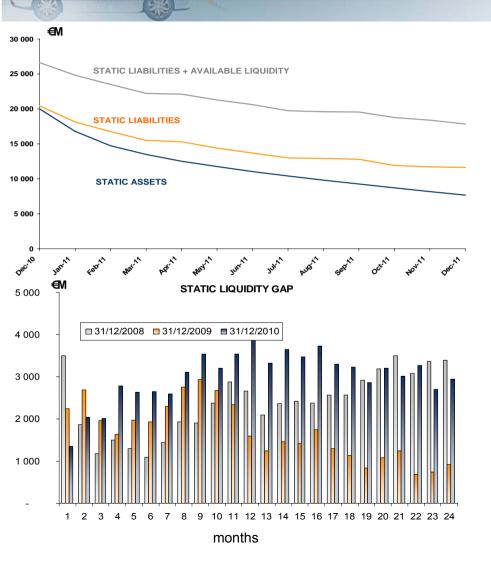
- ABS (on balance sheet)
- Long term (bonds, MTN, banks long term, SSD)
- Shareholders equity



- Stand alone funding (without any support from Renault);
- 8 consolidated ABS programs leading to a diversified refinancing (investors, conduits, ECB, SFEF).



Positive static liquidity position



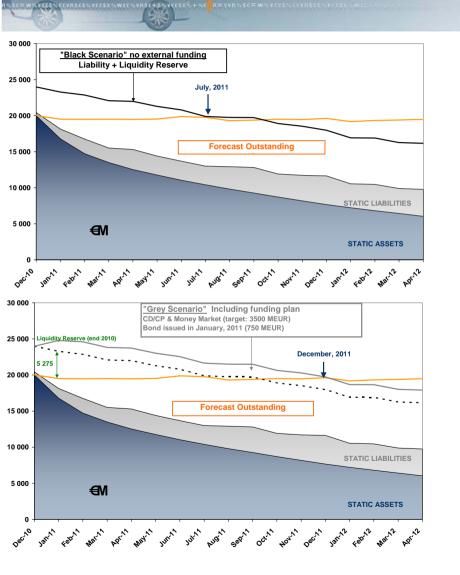
¥62\$% 62¥R\$65% ¥62\$X% ₩62% ¥R\$6+\$% ¥62\$X% + %6<mark>8</mark>R=\$¥R% \$C= ₩% ¥62\$% 60¥R

 Assets are funded with longer dated liabilities.

• Increase in liabilities duration following 2010 bond issuances.



Liquidity Stress Scenarios



"Black" Stress Scenario

- Maximum stress test scenario based on continued commercial activity with no access to any new funding (full use of existing liquidity reserve starting day one);
- Visibility = 7 months of activity.

"Grey" Stress Scenario

- Scenario based on continuity of commercial activity, use of liquidity reserve and funding plan updated with:
 - no new unsecured funding except present CD/CP and short-term money market loans;
 - no new access to bond market.
- Visibility = 12 months of activity.



2011 Long Term funding plan

€m	2007	2008	2009	2010	2011 Forecast
New Customer Financings (A)	9,438	8,896	8,283	8,785	9,000
Customer Outstanding	17,389	16,183	15,878	15,151	15,142
Senior debt redemption				3,332	2,940
ABS redemptions				1,050	1,671
Total redemptions				4,382	4,611

€m	2007	2008	2009	2010	2010 Refocusing
Total Long Term Refinancing (B)	3,455	3,588	4,401	4,994	4,600
EMTN (*)	1,774	1,279	2,839	3,917	3,700 / 4,100
LT Money Market, Schuldshein & others	490	1,365	286	78	
BMTN+ CD (+360 days)	316	663	26	24	0
SFEF (french government support)	0	281	802	0	
Asset-Backed (public or conduit)	875	0	448	975	500 / 900

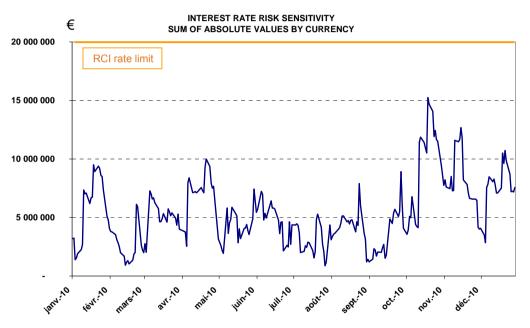
(*) : not including EMTN Puttable financing

¥RS65%, ¥665X%, W66%, ¥RS6+S%, ¥<u>665X% + %6<mark>8</mark>R=S¥R%, SC=</u> W%, ¥66S%, 6<u>6¥RS6</u>

- "Theoretical" 2011 LT funding needed at around €4,600m ;
- Realized as of March 4:
 - Bonds: €1600m ;
 - ABS: €500m.



Low market risk exposure



Interest rate risk:

A 100-basis point rise in interest rates would have an impact of:

- - €4.8 million in EUR
- + €1.7 million in CHF
- €0.5 million in GBP

Foreign exchange risk:

Low foreign exchange exposure due to assets being funded in their own currency (FX exposure on December 31 2010: €7.6m) ;

<u>Counterparty risk:</u>

99% of exposure with counterparties rated "single A" or above.



Distinct rating from Renault SA

Agencies		RCI Banque		Renault
5	ST	LT	FS	LT
S&P	A2	BBB (stable)		BB+ (stable)
Moody's	P2	Baa2 (positive)	C- (stable)	Ba1 (positive)

- S&P and Moody's provide stand alone analysis of RCI Banque ;
- 2 notches gap between RCI Banque and Renault's ratings by S&P and Moody's ;
- Long Term rating above automotive company, in particular due to:
 - Strong financial profile (results, cost of risk, capitalization);
 - Banking Status ;

¥RS65% ¥665X% W66% ¥RS6+S% ¥665X% + %6<mark>.</mark>R=S¥R% S6= W% ¥66

• Stand alone and conservative funding.

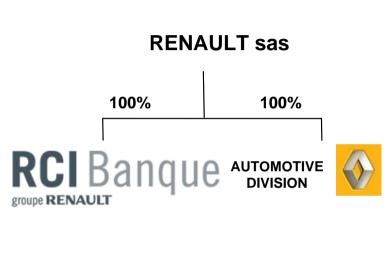




APPENDIX

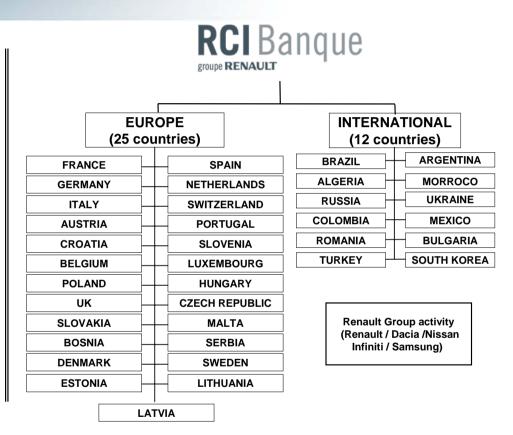


RCI Banque within the Renault Group



¥625% 624R565% ¥625X% W62% ¥R56+5% ¥625X% + %6 R=5¥R% 5C= W% ¥625% 60¥

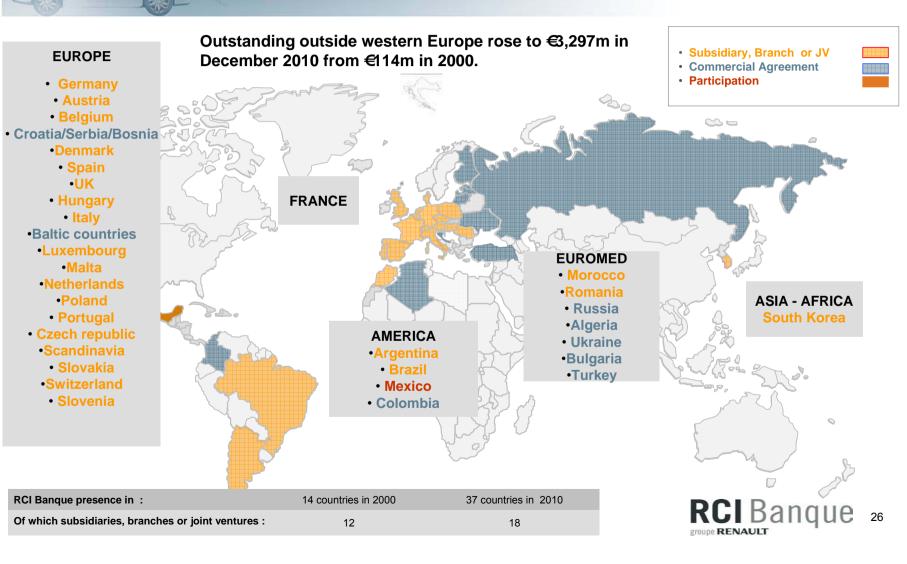
RCI Banque contributes directly to Renault ٠ consolidated operational margin.



- RCI Banque finances brands of the Renault Group (Renault, Samsung, Dacia) worldwide and Nissan (Nissan, Infinity) mainly in Europe ;



RCI Banque in the world International development by supporting Renault



Cost of customer and dealer risk excluding provisions for country risk

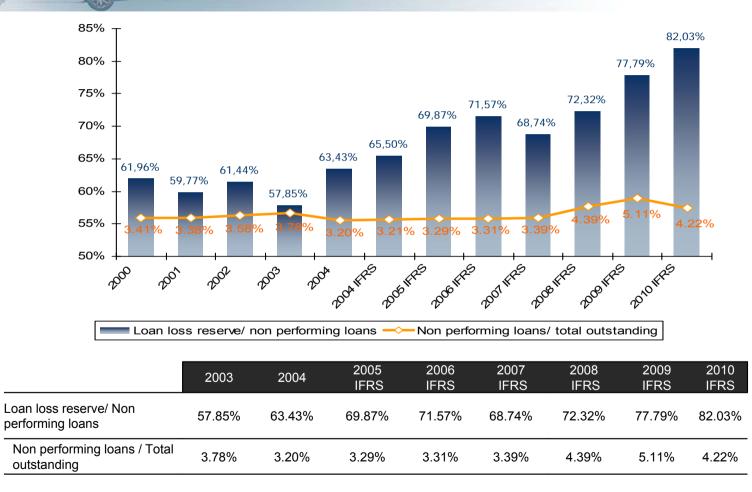
	2006 IFRS	2007 IFRS	2008 IFRS	2009 IFRS	2010 IFRS
Customer average outstanding (€ bn)	17.72	17.39	16.76	15.31	15.91
Customer cost of risk	(0.65%)	(0.69%)	(1.05%)	(1.15%)	(0.59%)
Dealer average outstanding (€ bn)	5.41	5.47	5.94	4.88	5.07
Dealer cost of risk	(0.40%)	(0.51%)	(0.51%)	(0.35%)	0.21%
Customer and dealer cost of risk	(0.59%)	(0.64%)	(0.91%)	(0.96%)	(0.40%)

• Statistical provisioning on customer outstanding.

• Sectorial provisioning maintained for dealer financing for many years.

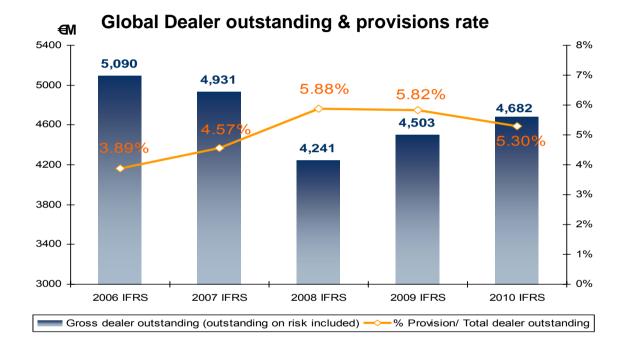


Customer cost of risk



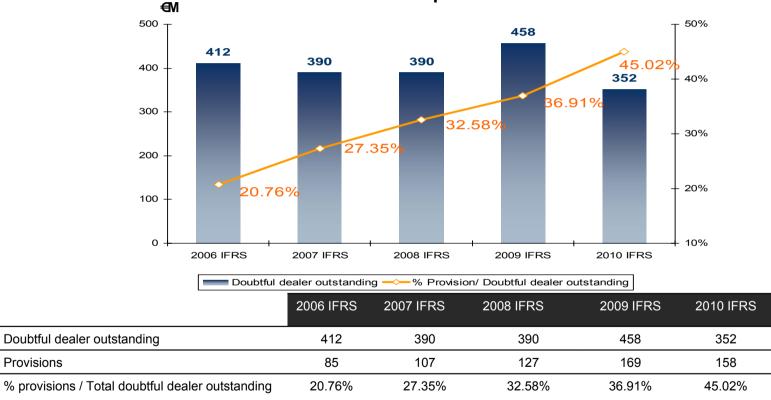
RCIBanque 28

Dealer cost of risk



	2006 IFRS	2007 IFRS	2008 IFRS	2009 IFRS	2010 IFRS
Gross dealer outstanding (risk carried)	5,090	4,931	4,241	4,503	4,682
Provisions	198	225	249	262	248
% provisions / Total gross outstanding	3.89%	4.57%	5.88%	5.82%	5.30%

Dealer cost of risk

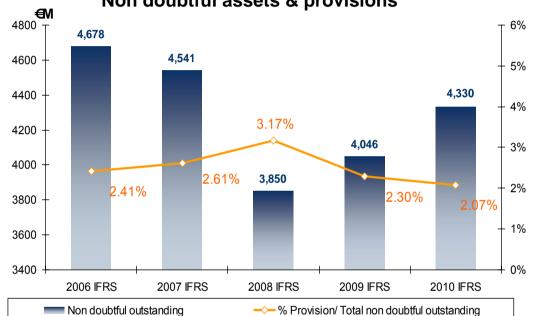


Doubtful assets & provisions

The doubtful classification does not generally result from an unpaid installment but rather from an internal decision to put a dealer on watch list due to the worsening of its financial conditions (profitability, indebtedness, equity, etc.).

RCIBanque 30

Dealer cost of risk



Non doubtful assets & provisions

	2006 IFRS	2007 IFRS	2008 IFRS	2009 IFRS	2010 IFRS
Non doubtful outstanding	4,678	4,541	3,850	4,046	4,330
Provision on non doubtful outstanding	113	119	122	93	90
% provisions / non doubtful outstanding	2.41%	2.61%	3.17%	2.30%	2.07%

RCI Banque has maintained a very cautious provisioning policy on non doubtful outstanding for several years.

**E\$% EEVRSES% *EESX% WEE% *RSE+\$% *EESX% + %E R= SVR% SC= W % * CES% CEVRS



Commercial activity December 2010 vs December 2009

PASSENGER CAR (UTILITY VEHICLE M/		RENAULT GROUP BRANDS MARKET SHARE %	NISSAN MARKET SHARE %	RCI BANQUE PENETRATION RATE %	NUMBER OF NEW VEHICLE CONTRACTS PROCESSED	NEW FINANCINGS (€ M) excluding cards and PL	NET LOANS OUTSTANDING AT YEAR-END (€M)	OF WHICH DEALERS (€M)
Western Europe	2010	11.3%	2.9%	30.9%	719,504	8,067	18,430	4,308
	2009	10.0%	2.5%	29.1%	643,168	7,032	18,233	4,262
of which Germany	2010	5.5%	2.0%	34.1%	111,929	1,344	3,595	755
or which Germany	2009	6.0%	1.7%	31.3%	127,336	1,398	3,687	728
of which Spain	2010	11.4%	4.4%	34.5%	65,114	722	1,821	342
or which Spain	2009	10.9%	4.1%	35.9%	66,678	716	2,197	399
of which France	2010	27.9%	2.3%	32.0%	325,317	3,731	8,151	1,932
or which France	2009	26.0%	2.0%	29.1%	276,324	3,230	8,114	2,001
of which UK	2010	5.0%	4.2%	24.8%	69,701	740	1,449	271
	2009	3.4%	3.9%	23.4%	51,742	526	1,273	199
of which Italy	2010	6.6%	2.8%	37.2%	76,718	883	1,724	412
or which hary	2009	5.3%	2.5%	32.8%	61,404	644	1,476	388
Brazil	2010	4.8%	1.1%	35.7%	72,998	723	1,232	313
Drazii	2009	3.9%	0.8%	35.6%	52,192	417	845	276
South Korea	2010	10.1%	0.4%	46.1%	77,331	855	1,199	12
South Norea	2009	9.3%	0.3%	47.4%	65,767	613	825	3
Rest of the world **	2010	11.2%	1.3%	25.5%	83,277	357	866	283
Rest of the world ""	2009	11.0%	1.0%	23.0%	65,027	221	739	208
TOTAL RCI BANQUE	2010	10.1%	2.2%	31.6%	953,110	10,003	21,727	4,916
GROUP	2009	9.2%	1.9%	30.0%	826,154	8,283	20,642	4,749

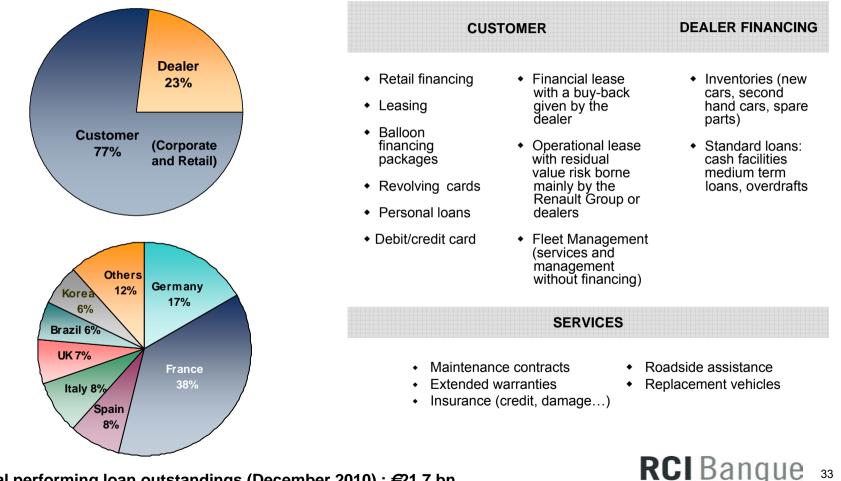
¥62\$% 65¥R\$6\$% ¥65\$X% ₩65% ¥R\$6+\$% ¥65\$X% + %6<mark>8</mark>R=\$¥R% \$C= ₩% ¥65<u>\$% 65¥R\$6</u>

* Figures refers to the passenger car and light utility vehicle markets, ** Rest of the world : Poland, Czech Republic, Slovenia, Hungary, Romania, Argentina and Morroco.



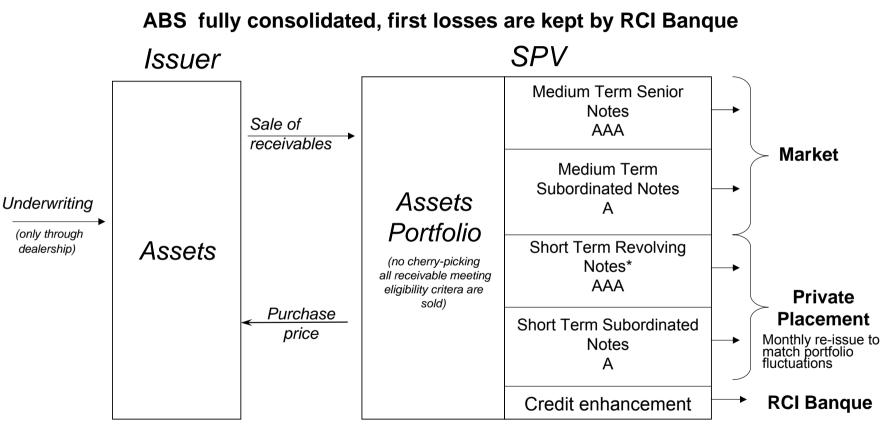
Retail activity accounts for 77% of the average outstanding

groupe RENAULT



Total performing loan outstandings (December 2010) : €21,7 bn.





* Generaly kept by RCI Banque as ECB collateral



Contacts

RCI Banque - Finance Division		
API MLV 45		
14 avenue du Pavé Neuf		
93168 Noisy-le-Grand Cedex		
France		
VP Finance and Group Treasure	r	
Jean-Marc SAUGIER	+33 1 49 32 87 99	jean-marc.saugier@rcibanque.com
Head of Capital Markets Departn	nent	
Yann PASSERON	+33 1 48 15 75 04	yann.passeron@rcibanque.com
Capital Markets Department		
Jean Paul LABATE	+33 1 48 15 75 04	jean-paul.labate @rcibanque.com
Christian DESCH	+33 1 48 15 75 02	christian.desch@rcibanque.com
Nicolas CHAILLAN	+33 1 48 15 75 03	nicolas.chaillan@rcibanque.com
Corporate Finance		
Michèle BELHASSEN	+33 1 49 32 82 59	michele.belhassen@rcibanque.com
Julien LOUISOR	+33 1 49 32 80 54	julien.louisor@rcibanque.com
François ABAD	+33 1 49 32 83 01	francois.abad@rcibanque.com
Claire TRINEL	+33 1 49 32 69 07	claire.trinel@rcibanque.com
Reuters RCIDIAC		





To find this presentation and RCI Banque's information

www.rcibanque.com



